EMERGENCIES CALL 911 BUSINESS/HALL RENTAL PHONE 215-257-4028 FAX 215-257-7814 WWW.SELLERSVILLEFD.COM

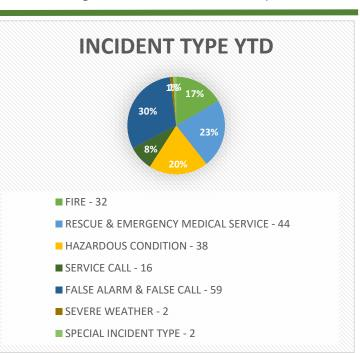


SELLERSVILLE FIRE DEPT. 2 NORTH MAIN STREET P.O. BOX 315 SELLERSVILLE, PA 18960 100% VOLUNTEER

SELLERSVILLE FIRE DEPARTMENT MONTHLY REPORT May 2025

TOTAL OVERALL SFD RESPONSES:	MONTH: 33	YTD: 193						
TOTAL # OF PERSONNEL RESPONDING	235 (7.12 Average)	1578 (8.17 Average)						
TOTAL # OF MAN HOURS	138 Hours 48 Minutes	781 Hours 45 Minutes						
TOTAL TIME IN SERVICE	19 Hours 33 Minutes	90 Hours 1 Minutes						
FIRE RES	SPONSES							
	MONTH	YTD						
TOTAL # OF RESPONSES	32	182						
OFFICER R	OFFICER RESPONSES							
	MONTH	YTD						
TOTAL # OF RESPONSES	0	4						
FIRE POLICE	RESPONSES							
	MONTH	YTD						
TOTAL # OF RESPONSES	1	7						

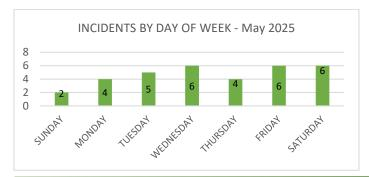


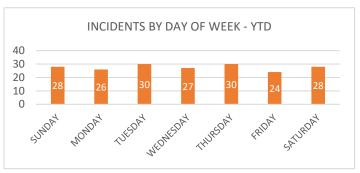


	TYPE OF ALARM BY DISPATCH								
Month	YTD		Month	YTD		Month	YTD		
	1	SPECIAL ASSIGNMENT	4	13	ENGINE ASSIST		5	RESCUE BOX	
1	2	BOX ASSIGNMENT	1	7	FIRE POLICE ASSIST	1	8	RESCUE ASSIST	
1	6	COVER ASSIGNMENT			HIGH WATER TRUCK ASSIST		7	RIT	
	4	CHIEFS PAGE / INVEST.	12	79	LOCAL BOX		7	TACTICAL BOX	
3	15	EMS ASSIST			MARINE RESCUE	10	39	TOWER ASSIST	

	SPECIFIC PROPERTY USE								
Month	Month YTD Month YTD Month YTD								
12	73	RESIDENTIAL	3	34	HIGHWAY/ROADWAY	4	20	HEALTHCARE	
3	12	MERCANTILE	3	8	ASSEMBLY/EDUCATIONAL	1	3	OTHER	
3	27	OUTDOORS	4	16	STORAGE/WAREHOUSE				

SFD MONTHLY REPORT May 2025 Page (2)









	RESPONSES BY MUNICIPALITY								
M	MONTH YTD		YTD	MONTH		YTD			
#	%	#	%		#	%	#	%	
4	12.1%	38	19.6%	SELLERSVILLE BOROUGH	1	3%	3	1.5%	SILVERDALE/DUBLIN BOROUGH
11	33.3%	62	32.1%	WEST ROCKHILL TWP.			6	3.1%	RICHLAND TWP.
3	9%	17	8.8%	EAST ROCKHILL TWP.			5	2.5%	MILFORD TWP.
7	21.2%	29	15%	HILLTOWN TWP.					TELFORD BOROUGH
5	15.2%	21	10.8%	PERKASIE BOROUGH	1	3%	3	1.5%	OTHER BUCKS MUNICIPALITIES
1	3%	7	3.6%	QUAKERTOWN BOROUGH			2	1%	OUT OF COUNTY ASSIST

RESPONSES BY DISTRICT								
MONTH	YTD		MONTH	YTD				
16	113	STATION 27 – SELLERSVILLE	1	10	STATION 87 – QUAKERTOWN			
7	34	STATION 26/76 – PERKASIE		4	STATION 58 - TRUMBAUERSVILLE			
1	6	STATION 23 – DUBLIN			STATION 43 - PALISADES			
6	12	STATION 59 – SILVERDALE		4	STATION 57 – MILFORD			
		STATION 60/61 - HILLTOWN		1	OTHER BUCKS COUNTY DISTRICTS			
			2	9	OUT OF COUNTY ASSIST.			

UNIT REPONSES BY UNITS							
MONTH YTD MONTH YTD							
13	85	ENGINE 27	3	50	COMMAND 1		
14	59	TOWER 27	16	104	COMMAND 2		
7	61	RESCUE 27	10	70	COMMAND 3		
		SPECIAL SERVICE 27 (HWT)	1	13	UTILITY 27		
9	31	FIRE POLICE (TRAFFIC 27)		1	HAZMAT 27		

TRAINING DRILLS								
May 1 – Engineers/Officer		MONTH	YTD					
May 8 – Roof Operations	TOTAL # OF DRILLS	5	13.3					
May 15 – Structural Burn	TOTAL # OF PERS. ATTENDING DRILLS	56 (11.2 Average Per Drill)	239 (14 Average Per Drill)					
May 22 – Apparatus Maintenance	TOTAL # OF MAN HOURS	124 Hours 30 Min	600 Hours 0 Min					
May 29 – Pre-Plan/Building Tour	TOTAL TIME OF DRILLS	11 Hours 30 Min	43 Hours 0 Min					

Respectfully Submitted,

Douglas O. Wilhelm

Douglas C. Wilhelm, Chief SFD